FRAME

• Kiln dried solid plantation wood and structural composites are glued, screwed and corner blocked.

SUSPENSION

• The seat platform features No-Sag Memory Springs for superior performance, comfort and support.

SEAT CUSHIONS

• High Resilience foam is wrapped in a luxurious fiber. Foam core density is 60 kg/m3.

BACK CUSHIONS

• Siliconized fiber is contained by individually sewn channels which ensure even distribution and minimize the need for maintenance.



3.5 SEAT

Construction Features

- Frames are made from solid wood and laminated structural composites
- All corners are reinforced with corner blocks
- · No-Sag Memory Sprung Seat
- Foam core density in seat foam is 60 kg/m3
- Channelled Siliconized Fiber back cushion
- Wood legs
- 2 seat cushions on 3 seater

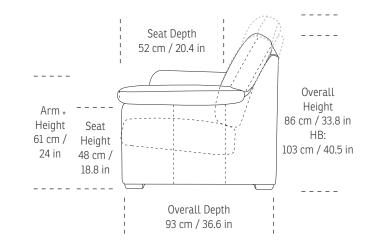
Options

- · All IMG leathers, fabrics and wood colors can be selected
- 3 seat cushions on 3 seater
- 2.5 seater and 3.0 Duo with choice of high back.

Exclusive Warranty

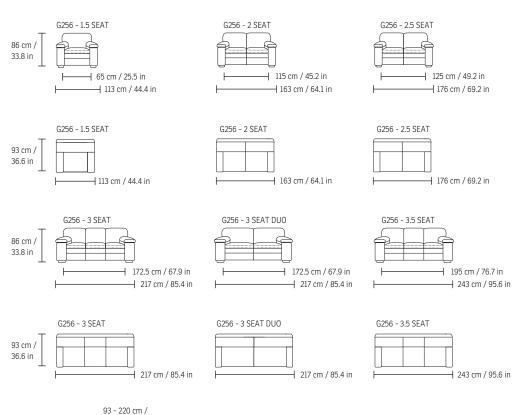


See warranty policy for more details.



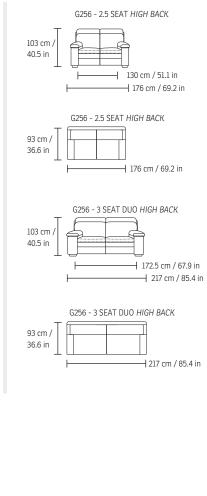
*Note: Arm height for this frame is measured at the highest point of the arm.

*The dimensions are approximate and may vary with +/- 2cm.



93 - 220 cm /

36.6 - 86.6 in



HIGH BACK



G256 - 2.5 SEAT 1 ARM

G256 CORNER OPEN ENDING

240 cm / 94.4 in

OC-2.5S



36.6 - 86.6 in

2.5S-CO

G256 - 2.5 SEAT 1 ARM

G256 CORNER OPEN ENDING

240 cm /

94.4 in